

2013 Profile of Community Health Centers

Santa Clara & San Mateo County

Data Source This profile is based on preliminary data from January 1 to December 31, 2013 submitted to the Office of Statewide Health Planning and Development (OSHPD)*.

Member Community Health Organizations

Asian Americans for Community Involvement
Gardner Family Health Network
Indian Health Center of Santa Clara Valley
Mar Monte Community Clinic
MayView Community Health Centers
North East Medical Services

Planned Parenthood Mar Monte Ravenswood Family Health Center RotaCare Bay Area, Inc. San Jose Foothill Family Community Clinic School Health Clinics of Santa Clara County

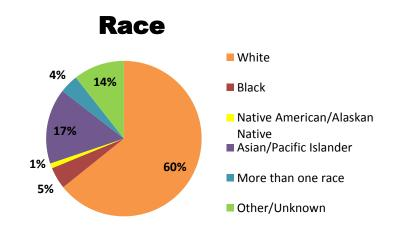
Total Number of Community Health Organizations Reporting – 11 (43 sites) **Total Number of Federally Qualified Health Centers Reporting** – 5 (14 sites)

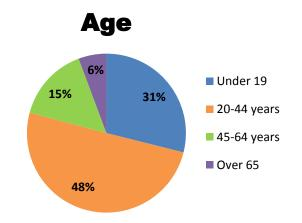
Patient Profile		
Total patients Female Male	177,835 123,497 54,338	(69%) (31%)
Total patient encounters	488,098	

Patients by Race	
White (includes Hispanic)	105,997
Black or African American	8,552
Native American/Alaskan Native	1,521
Asian/Pacific Islander	29,447
More than one race	7,615
Other/Unknown	24,703

Note: Over 60% of patients are Hispanic.

Patients by Age	
Up to 19 years	55,176
20 - 44 years	84,480
45 - 64 years	27,361
65 years and over	10,818

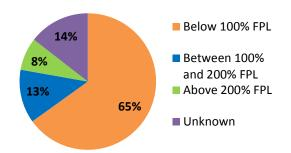




Below 100% FPL 115,750 Between 100% and 200% FPL 22,573 Above 200% FPL 13,762 Unknown 25,750

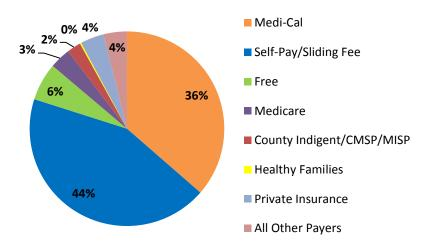
Note: Income reported as a percentage of the federal poverty level (FPL).

Income



Patients by Payment Source

Patients by Payment Source

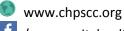


^{*}Data by Encounters to follow



1401 Parkmoor Avenue Suite 200 San Jose, CA 95136

Phone: 408-556-6605 Fax: 408-556-6617



f /communityhealthpartnership

@CHPartnership

^{*}Source: OSHPD 2013 Preliminary Primary Care Clinic Utilization Reports